
Julie - Universal Car Emulator Programs:

Tachometer tester programs

Audi Q7 and A6	3
Citroen C4 Picasso	4
EMF Display	
Renault Kangoo III Display	
Renault Scenic II, Espace IV, Megane II	
Renault Scenic II, Espace IV Full	8
Renault Scenic III + Navi	
VW Passat B6	10

Wiring colour codes



The LED behavior

- no jumpers diagnostic mode it flashes every second
 - adjusting to the $ECU-flashing\ 0,1\ sec$
- after adjusting it lights constantly and blinks every other second



Tachometer tester programs

USE

You can use it to turn on the instrument cluster on the table in order to diagnose faults. After connecting the emulator to instrument cluster, most of instrument cluster segments are displayed making it easier to locate damaged areas.

This emulator is reusable!

Tested on tacho:

Audi Q7 and A6 Citroen C4 Picasso **EMF Display** Renault Kangoo 3 Display Renault Scenic II, Espace IV Tacho **Renault Scenic II Full** Renault Scenic III + Navi VW Passat B6

Audi Q7 and A6



In Universal Julie Emulator solder jumpers 2+4+6+CAN120R



Connecting to grey socket

+12V ACC	15 pin
GND	14 pin
CAN-L	1 pin
CAN-H	2 pin

Citroen C4 Picasso



In Universal Julie Emulator solder jumpers 1+2+4+6+CAN120R



Connecting to yellow socket

+12V ACC	26 pin
GND	23 pin
CAN-L	13 pin
CAN-H	9 pin

EMF Display



In Universal Julie Emulator solder jumpers 3+4+6







Renault Kangoo III Display



In Universal Julie Emulator solder jumpers 1+3+4+6+CAN120R



Connecting to display socket

+12V ACC	3 pin
GND	12 pin
CAN-L	15 pin
CAN-H	16 pin

CARLABIMMO.COM


Renault Scenic II, Espace IV, Megane II



In Universal Julie Emulator solder jumpers 1+2+4+5+CAN120R

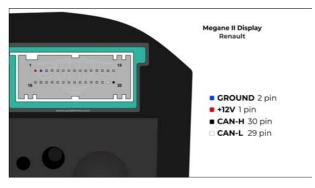
Connecting to grey socket

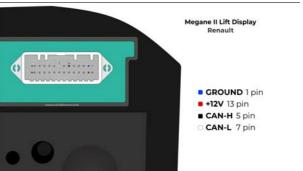












Renault Scenic II, Espace IV Full



In Universal Julie Emulator solder jumpers 4+6+CAN120R



Connecting to grey socket

+12V ACC	1 pin
GND	2 pin
CAN-L	29 pin
CAN-H	30 pin



Renault Scenic III + Navi



In Universal Julie Emulator solder jumpers 1+4+6+CAN120R

Connecting to grey socket of tacho

+12V ACC	2 pin
GND	3 pin
CAN-L	11 pin
CAN-H	12 pin

VW Passat B6



In Universal Julie Emulator solder jumpers 1+2+3+4+6+CAN120R



Connecting to blue socket

+12V ACC	31 pin
GND	16 pin
CAN-L	29 pin
CAN-H	28 pin

Warning!!!

Due to possible construction changes of cars, check signals with multimeter in the ECU plug.



All rights reserved. Unauthorized copying, hiring, lending, public performance will be punished!

We state that we are the only authentic authors of this manual. We possess copyright of this publication. Any trials of unauthorized copying, hiring, quoting prohibited!!! Both service and advertisement constitute copyright and they are the subject to the protection in accordance with the Act from 4th Feb. 1994 on Copyright and Related Laws (Statute Book no. 24 position 93) and protection on the basis of the Act from 8th June 1993 on combating an unfair competition (Statute Book no. 47 position 211)

www.carlabimmo.com

Last updated 16.10.2018